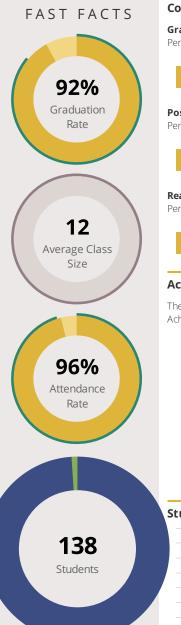
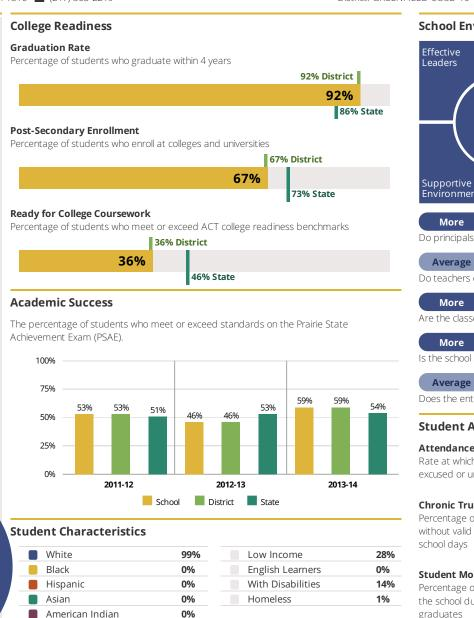
GREENFIELD HIGH SCHOOL

오 502 EAST ST GREENFIELD, IL 62044 1316 🖀 (217) 368-2219





Two or More Races

Pacific Islander

1%

0%

Grades: 9-12 District: GREENFIELD CUSD 10 Principal: Mrs.Beth Bettis Superintendent: Mr.Kevin Bowman

School Environment





Effective Leaders

Do principals and teachers implement a shared vision for success?

Collaborative Teachers

Do teachers collaborate to promote professional growth?

Ambitious Instruction Are the classes challenging and engaging?

Supportive Environment More Is the school safe, demanding, and supportive?



Does the entire staff build strong external relationships?

Student Attendance and Mobility

Attendance Rate

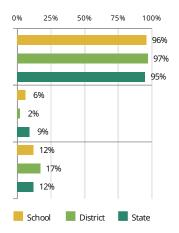
Rate at which students are present, not including excused or unexcused absences

Chronic Truancy Rate

Percentage of students who have been absent without valid reasons for 5% or more of regular school days

Student Mobility

Percentage of students who transfer in or out of the school during the school year, not including graduates



GREENFIELD HIGH SCHOOL

School Highlights

Academic Courses

The course selection at Greenfield High School is impressive given the small, rural nature of the school. Students are required to take eight academic courses within the block schedule. The vast majority of GHS students enroll in at least one career and technical education course in addition to the core academic courses required for graduation.

Career Development Courses and Programs

GHS has four career and technical education departments: Agriculture, Business/Computers, Family and Consumer Science, and Industrial Technology. Most students enroll in at least one career and technical education course each year.

Greenfield High School fields four boys and four girls sports

teams through a co-operative agreement with Northwestern

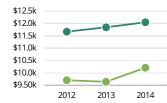
High School in Palmyra, IL. The Tigers compete within the

District Finance

Instructional Spending per Pupil includes only the activities directly dealing with the teaching of students or the interaction between teachers and students.



Operational Spending per Pupil includes all costs for overall operations in this school's district, including Instructional Spending, but excluding summer school, adult education, capital expenditures, and long-term debt payments.



Physical Education, Heath and Wellness

well as stationary bikes and tread mills.

Physical Education and Health are requirements for

graduation. All students are enrolled in physical education

has an impressive fitness center that is utilized daily in physical education classes with machine and free weights as

each year and freshmen complete a semester of health. GHS

Other Programs and Activities Students at GHS have an opportunity to be involved in other activities. A fall and spring musical are planned. A district wide art show displays student talent. Scholastic Bowl, NHS and Senior Gifted Olympiad provide students with an opportunity to compete academically. FFA and FCCLA are co-curricular activities.

School Awards 1st round of IHSA football playoffs **School Personnel Resources**

Western Illinois Valley Conference.

Special Education Teacher

Facilities

Athletics

Educator Measures

In the last six years, **1 principal(s)** have led this school. In the last three years, an average of **93% of teachers** return to this school from one year to the next.

Measures of teacher attendance and proficiency will be added to this report in 2015.

FOR MORE INFORMATION

Visit <u>IllinoisReportCard.com</u> to see additional details about each item of information for this school. There you will find charts spanning multiple years, detailed explanations, resources, more of the school's programs and activities, and powerful tools that let you dig deeper into data.

Most of this data has been collected by ISBE from school districts through data systems. Some information, such as the School Highlights, is entered directly by principals and can be updated throughout the year.